Duncan CERAMIC ARTS

# COLOR SELECTION GUIDE



UNDERGLAZES GLAZES BRUSHES & TOOLS

#### FAMILY

Duncan<sup>®</sup> is a privately held, family-owned company located in the heart of Fresno, California. We've been a leader in the Ceramic Arts industry since 1946 thanks to our founder, Erma Duncan, a talented artist whose firedart creations earned national recognition beginning in the early 1900s.

A heritage brand that continues to value family, today Duncan<sup>®</sup> Enterprises is led by Larry Duncan, chairman. Our supporting team members bring an average of 12 years of experience to their roles. A deep sense of family extends to our customers who are guaranteed the highest quality ceramic arts products backed by 70 years of experience.

#### HISTORY

In 1946, when Erma Duncan's home-based studio where she taught ceramics became too small, the first Duncan® Ceramic Studio was opened in Fresno, California. Erma owned-and-operated the family business with her husband, Lee, and sons, Bob and Dick.

At the new commercial site, wholesale distributing of ceramic products was added to the mix and first-of-their kind glazes were created and introduced.

After 23 years of sharing her ceramics expertise, Erma retired from the company. Thanks to continued growth and expansion, Duncan<sup>®</sup> Ceramics became Duncan<sup>®</sup> Enterprises in 1976, and by 1983, the third generation of the Duncan family was operating the business.

Duncan<sup>®</sup> Enterprises is proud to be a leading arts and crafts products manufacturer with an industry leading, worldwide network of distributors. Throughout its history, the company has remained committed to its core of ceramic arts under the Duncan® brand.

#### QUALITY

Ceramic artists can spend a lifetime striving to achieve just the right color. At Duncan<sup>®</sup>, we do the experimenting so you can skip straight to fulfilling your vision. We've spent the past 70 years testing our glazes and underglazes to create the most accurate and reliable colors available.

From rich earth tones to brilliant neons, each batch of color meets our exacting standards for quality and consistency. Whether you want a soft watercolor effect or bold splash of color, you'll always know exactly what you're getting with our easy-to-use ceramic finishes.

We rigorously test every new glaze for color accuracy on multiple surfaces. Use our high-quality glazes and underglazes on clay products or on our ceramic bisque line.

We'll supply the color palette—you bring the imagination!

#### GUIDING PRINCIPLES

At Duncan<sup>®</sup>, we attribute our longevity and success to our list of guiding principles. These underlying core values guide all of our interactions:

- 1. Practice high ethical standards
- 2. Respect people and their ideas
- 3. Use education, training and recognition to empower team members
- 4. Embrace constant change, improvement and innovation
- 5. Be socially and environmentally responsible
- 6. Achieve long-term success and profitability for all stakeholders

We're just as dedicated to these principles today as we were when we started our family business 70 years ago!



#### FEATURED ARTISTS

David Hicks	4	IN.
Tony Marsh	5	Eme
Sunshine Cobb	6	ther
Chris Miller	7	the
Vince Palacios	8	you
Koen Vrij	9	Eacl
Natalya Sots	10	disti
Michele Zulim	11	unlo wha

#### **FIRED PRODUCTS**

#### **KILN REQUIRED**

#### UNDERGLAZES

Duncan <sup>®</sup> Concepts <sup>®</sup>
Underglazes for Bisque
Duncan® E-Z Stroke® Translucent
Underglazes
Duncan® Cover-Coat® Opaque
Underglazes

#### **GLAZES**

Duncan <sup>®</sup> French Dimensions™
Clear Glazes
Duncan <sup>®</sup> Envision <sup>®</sup> Glazes
Duncan® Shimmer Glazes™
Duncan® Crystals Glazes™
Duncan <sup>®</sup> Color Burst Crystal Chips™
Duncan <sup>®</sup> Crackles Glazes™
Duncan <sup>®</sup> Satin Glazes <sup>®</sup>
Duncan® True Matte Pastels™
Duncan <sup>®</sup> Designer Glazes <sup>®</sup>
Duncan <sup>®</sup> Courtyard Art Glazes™
Duncan® Artisan Glazes™
Duncan® Renaissance Glazes™

#### SPECIALTY PRODUCTS

SY	Specialty Products
SY	Metallic Glazes
SY	Patch-A-Tatch®
SY	Fired Snow
SY	Wax Resist

Emerg
themse
the wo
your c
Each c
distinc
unlock

12

14

18

20

22

23

24

27

28

28

31

31 31 31

31

NO KILN REQUIRED	
Introduction	36
Duncan <sup>®</sup> Bisq-Stain <sup>®</sup>	
Opaque Acrylics	38
Duncan <sup>®</sup> Sparklers™	
Brush-On Glitter	40
Duncan® Ultra Metallics™	40
Duncan <sup>®</sup> Granite Stone <sup>®</sup>	40
Duncan® Translucent Stains™	40
Accessory Products	41
No-Fire Snows	41

### **BRUSHES & TOOLS**

Introduction	42
Signature Brushes	44
Debut Taklon Brushes	45
Discovery Brushes	46
Brush Kits	48
Tools	48
Brush Care	48
Brush Cleaner	48

### SALES SUPPORT

Tile Chart

# Product In

Duncan® Duncan®

#### **TRODUCTION TO FEATURED ARTISTS**

erging and well-known artists across the nation express elves using Duncan<sup>®</sup> Ceramic Arts products. We've collected ork of eight artists with diverse design styles to help inspire olor selections.

of our featured artists has applied their unique vision and ctive style to showcase the world of possibilities our products . Watch for their work in the following pages, and explore at our vivid colors can do in the hands of unrivaled talent.

#### **NONFIRED PRODUCTS**

ts	49
nformation & Labels	50

#### EDUCATION

University	51
ColorWorks™	51

## FEATURED ARTIST

### DAVID HICKS

David Hicks draws inspiration from California's agricultural heartland to create objects that are

both intangibly familiar and oddly reminiscent of vegetation. Presented in clustered masses of forms, his work is as rich in color and chromatic complexity as it is rooted in material exploration.



With a BFA from California State University,

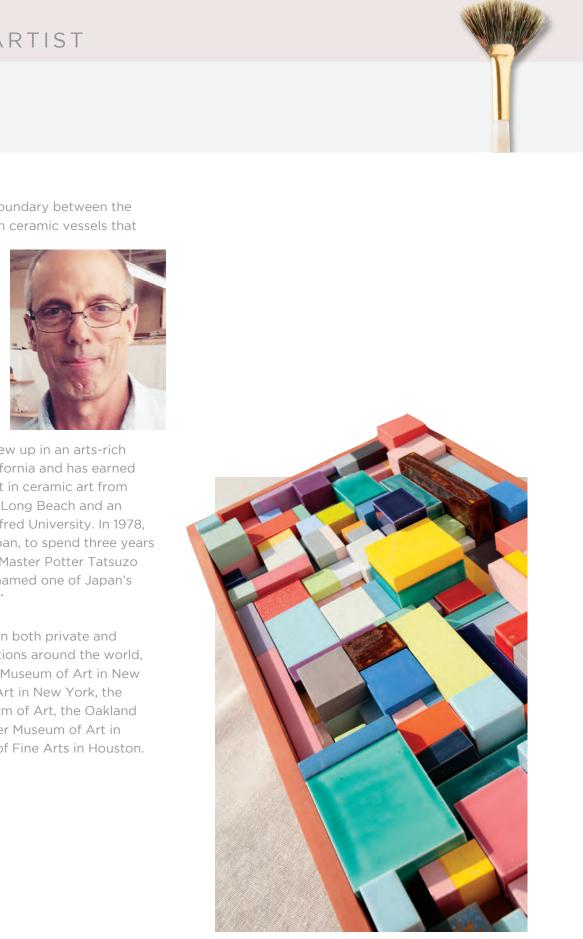
Long Beach, and an master's in fine art from Alfred University, David lives and works in Visalia, California. His art can be found in both U.S. and international museum collections.



### TONY MARSH

Tony Marsh explores the boundary between the physical and the divine with ceramic vessels that

are both organic and geometric in form. In more than 25 years as the program chair of ceramic arts at California State University, Long Beach, he has developed a unique approach to ceramic pottery.



Born in New York City

to a pair of artists, Tony grew up in an arts-rich environment in central California and has earned both a bachelor's of fine art in ceramic art from California State University, Long Beach and an master's of fine art from Alfred University. In 1978, he traveled to Mashiko, Japan, to spend three years at the workshop of Mingei Master Potter Tatsuzo Shimaoka—who was later named one of Japan's "Living National Treasures."

Today, Tony's art appears in both private and permanent museum collections around the world, including the Metropolitan Museum of Art in New York, the Mad Museum of Art in New York, the Los Angeles County Museum of Art, the Oakland Museum of Art, the Gardiner Museum of Art in Toronto, and the Museum of Fine Arts in Houston.

### SUNSHINE COBB

Sunshine Cobb relies on texture and color to create a sense of motion and time in her ceramic pieces.

She uses terms like nostalgia, wanderlust and reminiscence to describe the feelings she wants her pieces to evoke. It's an approach that hints at her personal growth and accomplishment, and one she thinks many relate to. After all, who hasn't been influenced by the



surprising path their life has taken?

Sunshine has a bachelor's degree in studio art from California State University, Sacramento and an masters of fine art in ceramics from Utah State University. In 2013, she was named as an emerging artist by both Ceramics Monthly and the National Council on Education for the Ceramic Arts.

She works as a potter and travels the U.S. as a lecturing and demonstrating artist. Setting up a shop for her work in California is currently on her to-do list.




### FEATURED ARTIST

### CHRIS MILLER

Chris Miller engages a range of cognitive spaces by colliding figurative, animal, celestial and atomic metaphors with the tangible experience of material

itself. Through heavily abstracted images that expose the real properties of materials, he advances a dialogue between what is there and what is imagined, allowing his work to question preconceived notions of beauty, order and time.



With a bachelor's of fine art from Pennsylvania State University and a master's of fine art from the School of the Art Institute of Chicago, Chris now teaches 3-D foundation at California State University, Long Beach. His diverse practice centers on many artistic processes and years of material research.

## FEATURED ARTIST

### VINCE PALACIOS

Vince Palacios showcases his unique use of ceramic decals in both national and international exhibits. His

work has been included in several important private collections as well as prominent museum collections.

After 16 years of teaching at Western Illinois University and California State University, Long Beach, Vince joined



El Camino College in 2011 as the new ceramics professor. Now head of the ceramics department, he teaches beginning, intermediate and advanced courses.



### KOEN VRIJ

Koen Vrij explores the human figure through the medium of clay, juxtaposing figurative elements on vessel forms. By


referencing core anatomical structures, he engages in a conversation about the physical and analogous nature of the vessel in relation to the figurative sculpture.



Born in Amsterdam, Netherlands, in 1991, Koen

is working toward completion of his bachelor's of fine art and plans to continue his arts education with an master's of fine art in ceramics.





### NATALYA SOTS

Natalya Sots invigorating style and ceramics technique come from her work with children at

a private art school in Pavlodar, Kazakhstan. Now living in a suburb of Chicago, Natalya is passionate about all areas of fine art but focuses on ceramic designs featuring fanciful artworks and vibrant colors.



An artist since high

school, Natalya worked at a ceramics factory in Kazakhstan where she decorated the dishes before they were glazed and fired. She continued this work while attending the University of Semipalatinsk where she earned a degree in art education.

Today, she's sharing her love of art with her 7-yearold daughter who is a trusty assistant, brushing the glazes on her works of art.

## FEATURED ARTIST

### MICHELE ZULIM

Michele Zulim has created fired art for more than 35 years, specializing in clay, porcelain, stoneware

and glass. Michele loves a challenge and didn't skip a beat when asked to create a mosaic drum set for Duncan<sup>®</sup>.









## FIRED PRODUCTS

UNDERGLAZES GLAZES SPECIALTY PRODUCTS

Whether you're looking for translucent watercolor effects or rich, solid coverage, we offer a wide range of hues in our Duncan<sup>®</sup> Ceramic Arts fired product families. From glossy to metallic to textured finishes, we are committed to meeting your creative needs, project after project.

And because we hold ourselves to the highest of standards and follow stringent guidelines in the creation and production of all of our products, you'll find that our nontoxic and easy-to-use underglazes and glazes provide consistent, brilliant results.

Get started on your fired product journey! Look for the Kiln Required icon 🕐 throughout these pages.

## **UNDERGLAZES** FOR BISQUE



The easiest way to add color to bisque is with Duncan<sup>®</sup> Concepts<sup>®</sup> Underglazes for Bisque. With an easy-to-use color chart, featuring light, bright and dark color values, anyone can expertly enjoy the excitement of creativity. Whether you desire translucent or solid coverage, simple designs or the detailed majolica technique, Duncan<sup>®</sup> Concepts<sup>®</sup>

Underglazes for Bisque makes the Ceramic Arts experience quick and easy!

CN 041 Light Papaya

Firing range cone 06 to cone 6 Kiln Required



Available in 2-oz., 8-oz., and 16-oz. squeeze bottles. Assorted colors in gallons.

**Note:** Safe for use on food containers when applied to full coverage or when nontoxic, food-safe clear glaze is applied.

Refer to the Mid-Range Performance Index at www.ducanceramics.com for cone 6 firing details by color.








CN 081 Light Wine


CN 341 Light Pink

CN 291 Light Purple Bright Purple Bright Grape Bright Heather Bright Delft Bright Sapphire Bright Nautical Dark Heather CN 161 Light Wintergreen CN 162 Bright Wintergreen



Artist: Tony Marsh Concepts<sup>®</sup>, Envision<sup>R</sup> Glazes, Cover-Coat<sup>R</sup> Undrglazes, and EZ-Stroke<sup>R</sup> Underglazes





## **UNDERGLAZES** FOR BISQUE



Duncan® Concepts® Underglazes for Bisque also offer a wide range of specialty colors featuring yummy earth tones, bold neons and exciting sprinkles. Whether you brush, sponge, spatter or stencil on, these fun color palettes are always rich and creamy and can be used in a combination with

other glazes and overglazes. The earth tones are designed to capture the latest in home decor trend colors, while the neons will bring a strong visual impact to your project and the sprinkles offer a little bit of whimsy and fun!

Firing range cone 06 to cone 6 Kiln Required



Available in 2-oz., 8-oz., and 16-oz. squeeze bottles. Assorted colors in gallons.

Note: Safe for use on food containers when applied to full coverage or when nontoxic, food-safe clear glaze is applied.

Refer to the Mid-Range Performance Index at www.ducanceramics.com for cone 6 firing details by color.


#### EARTH TONES



#### NEONS



#### SPRINKLES



Caribbean Sprinkles Kiwi Sprinkles Really White Sprinkles Ginger Sprinkles Briarwood Sprinkles Black Sprinkles



Artist: Vince Palacios Concepts<sup>®</sup>

Legend: 🕼 Safe for use on food containers 🙆 Nontoxic but not for use on food containers 🥐 Kiln Required 🕐 No Kiln Required 🗮 Nontoxic



## **TRANSLUCENT** UNDERGLAZES



Intense pigment and high definition are the trademark of Duncan® E-Z Stroke® Translucent Underglazes. With just the flick of a brush, achieve the look of watercolor or detailed shading, with the range of colors blending together in a magical burst of color. Duncan<sup>®</sup> E-Z Stroke<sup>®</sup> Translucent Underglazes are perfect for brushwork, airbrushing and antiquing, making them the most versatile underglazes.

Firing range cone 06 to cone 6 Kiln Required



Available in a 1-oz. squeeze bottle. Assorted colors available in pints.

Note: Safe for use on food containers when nontoxic, food-safe clear glaze is applied.

Refer to the Mid-Range Performance Index at www.ducanceramics.com for cone 6 firing details by color.



EZ 034 Orange

EZ 016



EZ 035 Dutch Blue EZ 061 Petal Pink Morning Glory

NEONS





Neon Blue Neon Chartreuse Neon Green





Artist: Koen Vrij E-Z Stroke<sup>®</sup> Underglazes

### **OPAQUE** UNDERGLAZES



Formulated for both greenware and bisque, Duncan<sup>®</sup> Cover-Coat<sup>®</sup> Opaque Underglazes provide intense, opaque color coverage. The porous matte finish fires to a softer look; or apply a clear glaze for brilliantly shiny color coverage. Trust Duncan<sup>®</sup> Cover-Coat<sup>®</sup> Opaque Underglazes for the richest color tones available in an underglaze, even when applied on top of the darkest colors.

Firing range cone 06 to cone 6



Available in a 2-oz. squeeze bottle. Assorted colors available in pint and gallons.

Note: Safe for use on food containers when nontoxic, food-safe clear glaze is applied.

Refer to the Mid-Range Performance Index at www.ducanceramics.com for cone 6 firing details by color.



CC 180 CC 161 CC 126 CC 158 Medium Green Blue Green Spring Green Bright Green





#### NEONS





# LEGEND without clear glaze ith clear glaze



Cover-Coat<sup>®</sup> Opaque Underglazes

### FRENCH DIMENSIONS




Raise your projects up a notch ... literally! Duncan® French Dimensions<sup>™</sup> are perfect for adding that extra depth of dimension your project craves. Use these high-pile glazes for raised design effects

like dots, stripes, squiggles and outlines, and over and under nonmoving glazes and each other! And it couldn't be easier - the fine-writer tip makes application super easy and super smooth. Duncan<sup>®</sup> French Dimensions<sup>™</sup> are the perfect accent for every ceramic arts project!



Available in a 1.25-oz. squeeze bottle.



Firing range cone 06 to cone 6 Kiln Required





Artist: Michele Zulim French Dimensions™

### GLAZES





CONFORMS TO NONTOXIC

### DIPPING

26398 Pure Brilliance® Clear Dipping Glaze gallon 26399 Pure Brilliance® Clear Dipping Glaze 3.5 gallon

#### BRUSH-ON

26394 Pure Brilliance® Clear Glaze 4-oz. 26395 Pure Brilliance<sup>®</sup> Clear Glaze pint 26396 Pure Brilliance® Clear Glaze gallon 26397 Pure Brilliance® Clear Glaze 3.5 gallon

IN 1001 Envision® Clear Glaze



### SN 351 Clear

Available in 4-oz., pint, 1 and 3.5 gallon brush-on



Available in 4-oz., pint, 1 and 3.5 gallon brush-on

Make the socially and environmentally responsible choice with Duncan<sup>®</sup> pure•brilliance<sup>®</sup> Clear Glaze, the first-ever high-performance, nontoxic clear glaze. Forgiving with a fast and stable dry time, you can enhance underglaze colors with brilliant shine and superior protection. Duncan<sup>®</sup> pure•brilliance<sup>®</sup> Clear Glaze is craze resistant and most importantly, super easy to use, whether you brush on or dip your projects.

Use a Duncan<sup>®</sup> Clear Glaze to apply a sparkling, protective finish to ware. Duncan® offers a wide range of clear dipping and brush-on glazes.

Kiln Required







### CN 2000D Clear

Available in 1 and 3.5 gallon dipping





Brilliant color is just a brush away with Duncan<sup>®</sup> Envision<sup>®</sup> Glazes, a full-range color line complete with translucent and opaque finishes.

Firing range cone 06 to cone 6



Available in a 4-oz. jar. Assorted colors available in pints and gallons.

Note: Safe for use on food containers when applied to full coverage or when nontoxic, food-safe clear glaze is applied.

Refer to the Mid-Range Performance Index at www.**ducanceramics**.com for cone 6 firing details by color.

### SEMI-TRANSLUCENT



#### OPAQUE















Brilliant color is just a brush away with Duncan<sup>®</sup> Envision<sup>®</sup> Glazes, a full-range color line complete with speckled, neon and sprinkles finishes.



Available in a 4-oz. jar. Assorted colors available in pints and gallons.

Refer to the Mid-Range Performance Index at www.ducanceramics.com for cone 6 firing details by color.



Duncan<sup>®</sup> Shimmer Glazes™ offer sparkle and shine like no other glaze on the market. This innovative new formula offers opulent beauty and sheen.

Fire to cone 06 Kiln Required

Firing range cone 06 to cone 6 III (III) (III) (III) Firing Kiln Required

#### SEMI-TRANSLUCENT SPECKLED

#### OPAQUE SPECKLED



#### SPRINKLES™




Neon Orange Neon Yellow Sprinkles Light Kiwi Sprinkles Sprinkles Neon Blue Cobalt Blue Orchid Sprinkles Honeysuckle Sprinkles White Sprinkles Neon Red

#### NEONS





Artist: Sunshine Cobb Envision<sup>®</sup> Glazes Sandblasted Matte





Available in 4-oz. and 16-oz. jars.

Refer to the Mid-Range Performance Index at www. ducanceramics.com for cone 6 firing details by color.



The brilliance of fireworks is transferred onto bisque with Duncan® Crystals Glazes<sup>™</sup>. The easiest glaze to apply, crystal pebbles of varying sizes are embedded into the glaze and burst in the kiln to reveal an explosion of multicolor flecks. The result is a distinctive and unique array of colors that even a novice artist can achieve.




Available in a 4-oz. jar. Assorted colors available in pints.

Refer to the Mid-Range Performance Index at www.ducanceramics.com for cone 6 firing details by color.









(III) CR 856

EARTH

M

Duncan<sup>®</sup> Color Burst Crystal Chips™ will make your ceramic art projects explode with color!

Fire to cone 06

(III) CR 858

Polynesian Lagoon



(III) CR 850

(III) CR 851

Eternal Galaxy

(III)

Color Burst Cysurcher

[[r][[]

Available in 2-oz. size hang-tab tubes and in a wide range of colors!

(III) CR 853

m





Duncan<sup>®</sup> Crackles Glazes<sup>™</sup> offer a distinctive, aged expression of decoration. Use them alone on bisque

for subtle color through the cracks or apply over underglaze designs for a unique antiqued expression.

Fire to cone 06 (?) Kiln Required







 $\mathbf{\nabla}$ 



Experience dreamy color with Duncan<sup>®</sup> Satin Glazes<sup>®</sup>, a full range of colors that fire to a soft, muted sheen. Whether used for solid color coverage, intricate design work or Majolica with an underglaze, the creamy results will astound you.

Get carried away into softness with Duncan® Satin Glazes®.


Fire to cone 06 🛄 🕐 Kiln Required



creates a refined look whether painted in monochromatic hues, paired with

NEW!

#### NEONS





bright colors, or used in a Majolica technique.

Fire to cone 06 🕅 🕐 Kiln Required

NEW!

Duncan<sup>®</sup> True Matte Pastels<sup>™</sup> exude modern appeal, as pastels are here to stay and have evolved from sweet to sophisticated. This nontoxic, food-safe glaze line consists of 8 fresh colors developed to accentuate your design. The smooth matte finish



NEW!

NEW!

Available in

Assorted colors

available in pints

a 4-oz. jar.

Duncon Satin Glazes

Opaque Satin Satini Opaque Undanthskitelig Satin Satinado Opaci

SN379



NEW!

NEW!

NEW!



#### **Specialty Products**

- Subtle metallics with a slight filigree effect
- For accenting or solid coverage
- Beautiful polished, shiny finish





Available in a 4-oz. jar

Available in a 4-oz. jar and pint





#### SY 545 Patch-A-Tatch®

- Clay cement for joining attachments
- Mends broken greenware or bisque
- Easy application





texture







NEW!



Artist: Vince Palacios Specialty Products

#### SY 546 Fired Snow

• Billowy white





SY 546 Snow

Available in a 4-oz. jar and pint.

#### SY 547 Wax Resist

- Repels underglazes and glazes applied over it
- Burns off in firing, revealing designs or base colors
- Prevents chipping and cracking when creating sgraffito



Available in a 2-oz. squeeze bottle.





Emulate the lusciousness of luxury fabrics on projects with Duncan<sup>®</sup> Designer Glazes<sup>®</sup>. The unique color breaks in the glaze are especially attracted to textured bisque, enhancing the texture with various shades of color for a rich, lustrous finish. Duncan® Designer

Glazes® make it easy to create couture for your home.

Fire to cone 06 Kiln Required



Available in a 4-oz. jar.



Upscale art is easily achievable with Duncan® Courtyard Art Glazes™, a line of self-antiquing matte-finish glazes. Whether brushed, spritzed or sponged onto bisque, the rich colors transform in the kiln to produce spectacular works of art. Duncan<sup>®</sup> Courtyard Art Glazes™ are one of the easiest glazes to

use, allowing every skill level to achieve professional results.

Fire to cone 06



M CY 112 Saddle Clove M M 

Harvest Plains

Golden Horizon





Available in a 4-oz. jar. Assorted colors available in pints.









CY 118 Pumpkin Spice

www.duncanceramics.com 33



The Duncan<sup>®</sup> Artisan Glazes™ replicate the cone 5-6 look with just a cone 06 fire. These colors are the perfect choice for artists and potters who want to layer glazes on bisque created from low-fire clay bodies.



Available in a 4-oz. jar and pint.



Specially formulated for cone 5-6 firings, Duncan® Renaissance Glazes<sup>™</sup> bring your pieces to life with rustic hues and beautiful, one-of-a-kind color breaks. Ideal for stoneware, GLAZES™ porcelain, greenware and bisque, this premier mid-range glaze family is safe for food containers and is overglaze compatible for a creative experience that's unparalleled.

Specially formulated to fire to cone 5-6



Fire to cone 06 🛄 🕐 Kiln Required





Artist: Vince Palacios Artisan Glazes™



RG 710 Buff Clay (II) RG 709

RG 711 Burnt Apricot RG 712 Smoked Cinnamon







Available in pints.







## **NONFIRED** PRODUCTS

ACRYLICS STAINS ACCESSORIES

From translucent to opaque coverage, metallic sheens to textured effects, Duncan® Ceramic Arts nonfired products and protective sealers are the perfect way to get creative when you don't have a kiln. Look for the No Kiln Required icon throughout these pages.

Nonfired colors are used mainly for decorative pieces. Choose from a wide range of acrylic colors and finishes to decorate your bisque and craft surfaces.

Nontoxic but not safe for use on food containers.

## ACRYLICS



- Rainbow of colors
- Use with stencils, sponging, dry brushing, tole and decorative painting techniques
- Water-based for easy cleanup





Available in a 2-oz. squeeze bottle. OS 431 White and OS 476 Black available in a 4-oz. jar and pint.



OS 432	OS 499	OS 556	OS 463	OS 464	OS 488	OS 466	OS 487	OS 544	OS 465
00102								Rain Forest Green	

OS 458 Wedgwood Blue	OS 565 Confederate Blue	OS 459 Bright Blue	OS 541 Northern Blue	OS 460 Navy	OS 512 Liberty Blue	OS 476 Black	OS 475 Charcoal	OS 567 Ash	OS 474 Grey
	-	No.							


OS 443	OS 467	OS 493	OS 508	OS 471	OS 486	OS 531	OS 533	OS 481	OS 489
Native Flesh	Light Brown	Sandalwood	Butterscotch	Medium Brown	Terra-Cotta	Rosy Tan	Rosy Brown	Cinnamon	Saddle Brown



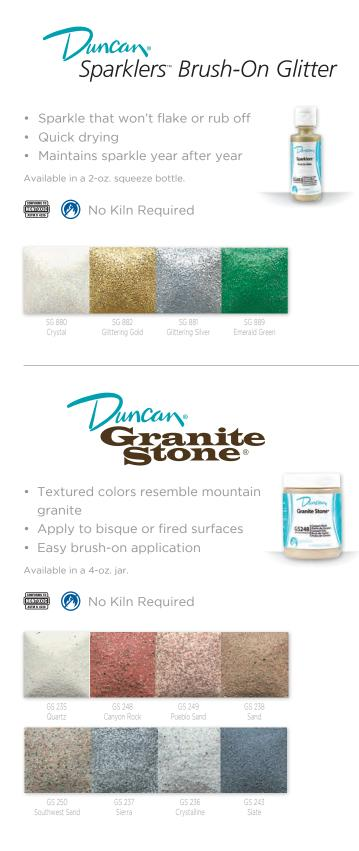








### ACRYLICS & STAINS





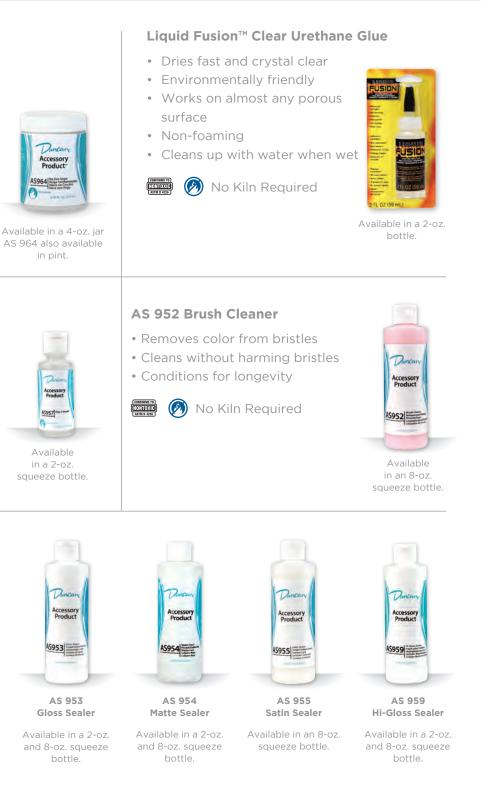
# ACCESSORY PRODUCTS

### **No-Fire Snows**

- Realistic snow effects
- Nontoxic, self-sealing
- Use on a variety of craft surfaces







#### AS 957 Thin 'n Shade™

#### • Purer thinning agent than water

- Allows colors to remain workable longer
- Mix with water-based fired or nonfired ceramic color

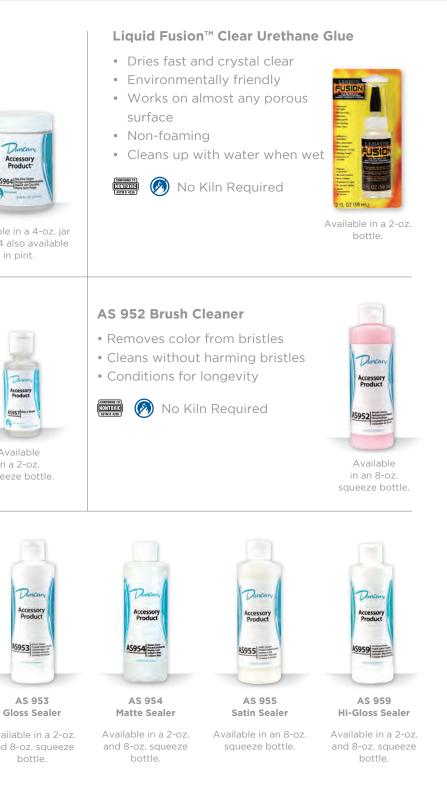


### **Brush-On Sealers**

- Smooth protective coating for acrylic pieces
- Brightens projects
- Nontoxic and dries quickly to invisible finish
- 4 finishes



🕅 No Kiln Required





## **BRUSHES** & TOOLS

SIGNATURE DEBUT TAKLON DISCOVERY KITS & TOOLS

Whether it's your first time exploring the world of ceramic arts or you're embarking on your hundredth adventure, we offer brushes and tools that make it easy to experience creativity and the excitement of personal accomplishment.

If you're just learning to paint, discover your passion with the versatility and affordability of our Discovery Brushes line. As you develop your skill sets, transition into the solid performance and durability of our Debut Taklon line before investing in our Signature Brushes – our premium brush line featuring red sable or badger hair. These brushes will offer you years of quality performance when cared for properly.

Expand your design work experience with our Duncan<sup>®</sup> Ceramic Arts Tools like the multipurpose palette knife, carving tools and cleaning tools.

### **SIGNATURE** BRUSHES

- Premium quality, red sable or badger hair
- Properly cared for, these brushes will perform for years



## **DEBUT TAKLON** BRUSHES

- Firm body and shape retention
- Crisp fine lines with controlled brushstrokes
- Smooth, solid-color coverage and glaze application



TB 720 No. 1/0 Detail

TB 725 No. 10/0 Liner

TB 706 No. 10 Shader

TB 735 1/2" Oval Wash Mop

TB 736 3/4" Oval Wash Mop

TB 715 3/4" Glaze

For small details and brushstrokes.

For fine decorative line work like tendrils and crosshatching, delicate detailing and small facial features.

For line work and banding; excellent for comma strokes.

For loading-and-tipping techniques. Perfect for tipping and/or sideloading with two or three colors. Ideal for bold designs.

For loading and tipping techniques, varying strokes and cursive lettering. Excellent for blending and shading, and solidcolor coverage on small areas.

For "C" and "S" strokes, ribbon effects and shading with floated strokes. Has a chisel edge for the thin stroke, and a flat side for broad areas.

For the same brushstrokes created with straight Shaders, with the added advantage that the point reaches small areas and the points of squares and triangles.

For base coating and more. Chisel edge is ideal for floated strokes and shading.

> For smooth glazing and large brushstrokes like folk art flowers.

For all glazing, solid-color applications and shading.



W

### **DISCOVERY** BRUSHES

- Versatile basics to discover the fun of ceramics
- Wide range of brush tips
- Great value for the cost-conscious artist





BR 576 3/4" Premium Glaze





Lete

-de



BR 551 No. 3 Round Opa

-14

EE









-leip

BR 575 No. 3 Fan

BR 576 3/4" Premium Glaze	For better overall glazing and opaque underglazing coverage.
BR 588 No. 10 Oval Mop	For application of glaze and underglaze to broad areas.
BR 593 3/4" Economy Glaze	For good overall coverage; ideal for glazing and opaque underglazing. Recommended for beginners.
BR 551 No. 3 Round Opaque	For solid-color coverage, dry brushing and design work.
BR 552 No. 5 Round Opaque	
BR 553 No. 8 Round Opaque	
BR 604 No. 10 Round Opaque	
BR 605 No. 12 Round Opaque	
BR 554 No. 1 Flat Opaque	For coverage of large, smooth areas, dry brushing and shading.
BR 555 No. 3 Flat Opaque	
BR 556 No. 5 Flat Opaque	
BR 557 No. 8 Flat Opaque	
BR 606 No. 10 Flat Opaque	

For creating textures, patterns and banding.



### BRUSH KITS & TOOLS

### BRUSH KITS

The convenient way to buy brushes for almost any type of decorating project.

#### **DISCOVERY BRUSH KITS**

BR 599 Introductory Ceramics Brush & Tool Kit



#### **ECONOMY BRUSH KITS Great for acrylics!**

Contarts, No. 1 Read, No. 571



### BRUSH CARE

#### **Glazes and Underglazes**

Wash thoroughly with AS 952 Duncan® Brush Cleaner after each use.

#### **Water-Based Nonfired Products**

Wash thoroughly with AS 952 Duncan® Brush Cleaner after each use.

### TOOLS

blemishes from greenware

- The perfect tool for every task
- For cleaning greenware
- To accent your masterpieces





TL 402 Spear Tip Cleanup - An excellent tool for general cleanup of greenware with narrow openings, as well as for recarving lost details on finely detailed ware.



TL 403 Large Cleanup - A larger version of TL 401 Cleanup, this tool is excellent for cleaning large, heavy pieces.



TL 411 Stylus - Excellent for tracing patterns onto greenware, for incising work and for stamping single dots of color onto ware.



TL 412 Double Spiral - Excellent for smoothing hard-to-reach areas and holes.

Tip Pack

TL 420 Palette Knife - For mixing and blending of colors on glazed tile or palette, and for applying color in palette knife techniques. Also great for shaving off drips and runs while using dipping glaze.

TL 497 Viscosity Cup Great tool used to measure thickness of dipping glaze.

**TL 498 French Dimensions** Perfect for replacement of

Dunca

French Dimensions® Tips. Easily snaps into existing French Dimensions® bottle.



### BRUSH CLEANER

#### **AS 952 Brush Cleaner**

- Removes color from bristles
- Cleans without harming bristles

paper towel. Clean brush • Conditions for longevity with AS 952 Duncan<sup>®</sup> Brush

**Oil-Based Nonfired** 

Wipe excess color onto

Products

Cleaner.

Available in 8-oz. squeeze bottle.

No Kiln Required

### TILE CHARTS

Are you a studio owner looking for the perfect way to show your customers all of the wonderful color options available in popular Duncan<sup>®</sup> color lines? Or perhaps you're an educator who wants to inspire your students with beautiful color palettes and unique combinations!

Our Duncan® Tile Charts are ideal for easily viewing how each hue will turn out once fired. This eliminates frustrating guesswork and makes project color selection easy and more accurate!





MY 1121 Concepts® Tile Chart



MY 1124 E-Z<sup>®</sup> Stroke Tile Chart

Glaze families include: Crystals Glazes™ Satin Glazes<sup>®</sup>. French Dimensions<sup>™</sup>. and Specialty Products



MY 1122 Envision® Glazes Tile Chart

MY 1123 Cover-Coat® Tile Chart



MY 1126 Art Glazes Tile Chart

Glaze families include: Artisan Glazes™, Courtyard Art Glazes™, and Designer Glazes®

## **PRODUCT** INFORMATION

Duncan<sup>®</sup> Underglazes and Glazes are available in a wide selection of sizes that make it convenient for everyone from individual ceramists to studio owners!



## LABELS

Each Duncan® product label is much more than just a pretty front on a fine product. Our labels are carefully designed to provide you with convenient information about the use of our products.

#### FIRED



#### A. Color number and name

Each color has an individual color number and name. Duncan® places colors in color-wheel sequence on our color charts to make it as convenient as possible for you to pick just the right color tone, tint or shade. Normally, you'll find each color placed in numerical order on vour dealer's shelves. After you have selected the color you want, find its color number and you'll locate it easily.

#### **B.** Overglaze compatible

The use of an overglaze can really enhance the quality of a finished piece, but because some glazes contain small amounts of copper for color. they will not work with overglazes. Duncan® glazes are all identified as to whether they will or will not work with overglazes. Glazes that will work with overglazes state OVERGLAZE COMPATIBLE. Glazes that do not work with overglazes will not include this statement.

### C. Transparency

Opaque, Semi-opaque, Translucent, Semi-translucent, Clear

NONFIRED

uncas

**Bisq-Stain** Opaque Acrylics Acryliques Opaques Opak Acrylfarben Acrillos Opacos

OS431

F А

2 US EL O

С

E. Food Safety

containers.

requirements.

Label will indicate if the

F. Kiln requirements

glaze is safe for use on food

All color products fall into one of these categories. The label identifies the transparency of each Refer to this icon for kiln product.

#### **D. Nontoxic symbol**

All Duncan® products carry a nontoxic symbol that certifies our products are in compliance with the Consumer Products Safety Commission's safety requirements.

## PRODUCT EDUCATION

**Duncan<sup>®</sup> University** is the most extensive ceramics education program in the industry. From beginner to advanced, Duncan<sup>®</sup> U offers a wide variety of courses taught by the most knowledgeable teachers in the industry - Duncan® Ambassadors.

**Essentials** These four one-day courses include hands-on experience with products, techniques and special effects. Participants who complete all four courses are awarded the Duncan® Certified Teacher Award (CDT). Gain a wealth of knowledge and inspiration at every class level! Let Duncan<sup>®</sup> University Certified Ambassadors share their talent and experience to guide you to creative success.

Advanced Courses Once you have completed the Essentials Series to earn the level of Certified Duncan Teacher, you become eligible to earn additional Duncan U credits by enrolling in our advanced courses. Advanced courses are 3 hours or a full day in duration and are designed to enhance your knowledge of techniques and product use to build upon the basics you gained from our Essentials Series. Over 80 advanced courses are available. Visit www.**DuncanCeramics**.com/education to learn more!

Duncan<sup>®</sup> University Awards Enrich your life with ceramics education and be rewarded for it! As you advance in your knowledge and skill level of ceramic arts, you'll enjoy receiving the recognition and prestigious awards that accompany your success.

# **CLASSROOM EDUCATION**

The Duncan<sup>®</sup> Colorworks<sup>™</sup> program offers quick classroom The Duncan<sup>®</sup> ColorWorks<sup>™</sup> program offers quick classroom Tuncan<sup>®</sup> ColorWorks<sup>™</sup> art projects and more extensive art lesson plans that can be applied to Language Arts, Math and Science.

#### **Colorworks<sup>™</sup> Features:**

- Developed especially for educators and their students
- Dynamic lesson plans & quick art projects
- Valuable information on nontoxic color lines
- Energizes your existing curriculum
- Helpful hints for a truly inspiring and creative learning environment

#### Lesson Plans

Visit www.duncanceramics.com for quick and easy project ideas to help your students express their creativity. These classroom projects can be completed with basic art skills, minimal supplies and within a short time.

- Learn new techniques • Earn awards • Create beautiful projects
- Become an expert in Duncan<sup>®</sup>
- ceramic products
- Have fun!





UNIVERSITY



Duncan.

© 2016 **Duncan Enterprises**<sup>®</sup> 5673 East Shields Avenue Fresno, CA 93727

www.**DuncanCeramics**.com Printed in USA 02/16

35693 Color Selection Guide 2016



